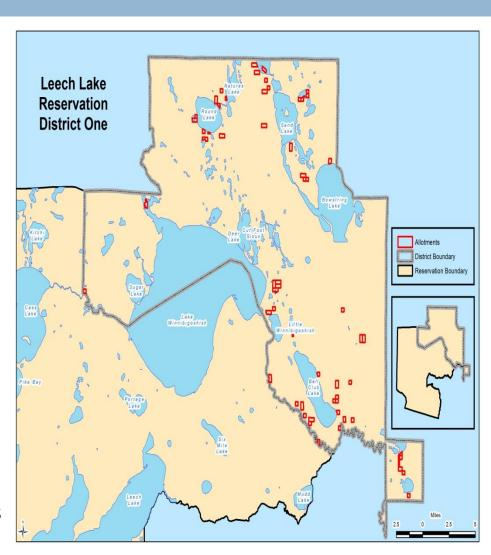
LAND BUY BACK PROGRAM FOR TRIBAL NATIONS

Department of Interior

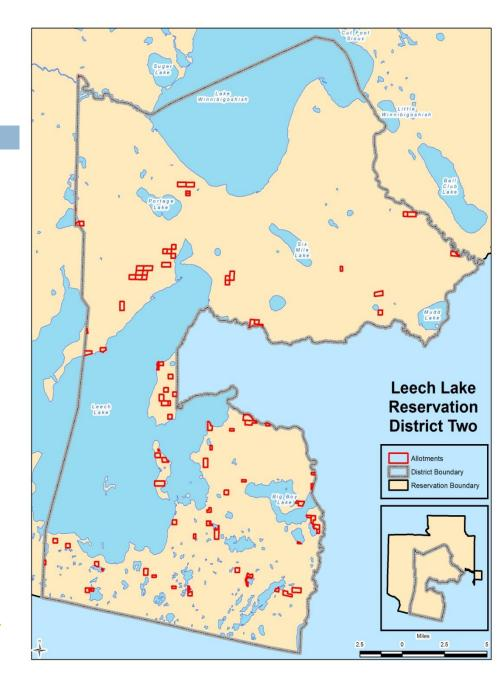
Facts About Program

- The DOI buy back program will spend 90% of the buy back funds on 40 tribes.(LLBO is not listed as a stand alone tribe but actually MCT is on the list of top 40 see attachment)
- The buy back program has a goal of having most of the funds spent within the next 4 yrs. (Program will only be active on each reservation for a limited time.)
- Estimated ceiling for MCT is over20 million dollars
- Tribes won't directly be receiving funds(interior will purchase interests for tribes)



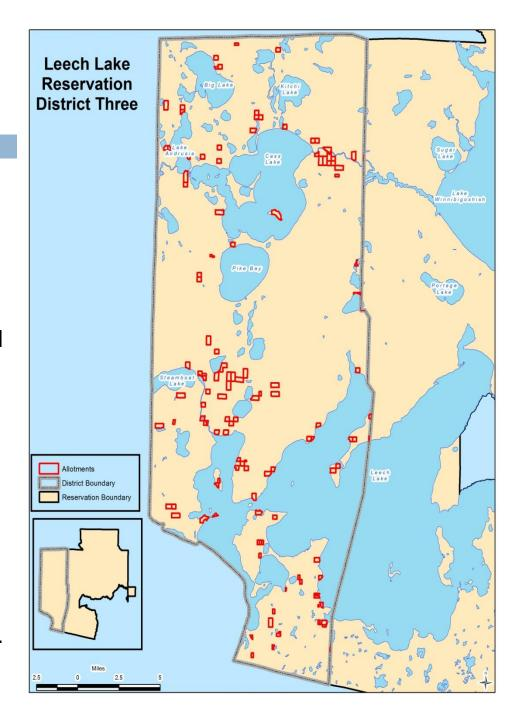
More Facts

- Program will possible begin on Leech Lake within 24 months.
- This is a great opportunity for LLBO to consolidate a large portion of 14,000 acres that are currently unusable. In closing, below is the link that can provide you all with the information we were provided on Tuesday.
- http://www.doi.gov/buyb ackprogram/upload/Initia I-Implementation-Plan.pdf



LLBO's Next Steps

- Meeting Jan. 31, 2013 with the department of interior in Minneapolis.
- Environmental/Land Department will be making this buy back program top priority until we have reached our purchase ceiling. Department staff will get approved to use the TAAMS system.
- Environmental/Lands Department will begin to prioritize our parcels using our LLBO 2011 Land Consolidation/Acquisition plan. (will include GIS mapping with detailed information on each parcel and updating our records)
- Tribal Members wish to sell allotment interests please contact Environmental-Lands Office @ 218-335-7400.



			Number of		Number of		Estimated
Rank	Land Area Name	DIA D	Fractionated	Associated	Purchasable	Weighted	Initial
Kank	Land Area Name	BIA Region	Tractionated	Acres	Fractional	Proportion	Purchase
			Tracts		Interests		Ceiling

1	Pine Ridge	Great Plains	5,982	1,194,669	194,401	8.11%	\$126,110,500
2	Standing Rock	Great Plains	6,268	761,758	214,947	7.09%	\$110,249,500
3	Blackfeet	Rocky Mountain	4,793	892,122	188,894	6.67%	\$103,718,500
4	Crow	Rocky Mountain	4,803	922,907	177,530	6.64%	\$103,252,000
5	Navajo	Navajo	4,355	685,949	255,472	6.62%	\$102,941,000
6	Fort Peck	Rocky Mountain	4,481	718,048	113,183	5.15%	\$80,082,500
7	Cheyenne River	Great Plains	4,026	730,114	64,833	4.48%	\$69,664,000
8	Gila River	Western	4,669	83,840	172,551	3.90%	\$60,645,000
9	Rosebud	Great Plains	3,068	560,021	90,734	3.89%	\$60,489,500
10	Fort Berthold	Great Plains	3,208	464,106	90,976	3.64%	\$56,602,000
11	Fort Belknap	Rocky Mountain	3,007	570,883	55,329	3.50%	\$54,425,000
12	Wind River	Rocky Mountain	2,514	172,503	136,834	3.00%	\$46,650,000
13	Fort Hall	Northwest	2,574	268,830	50,968	2.35%	\$36,542,500
14	Yakama	Northwest	2,190	175,135	53,239	1.94%	\$30,167,000
15	Colville	Northwest	2,039	165,298	35,939	1.66%	\$25,813,000
16	Sisseton - Wahpeton	Great Plains	1,316	93,018	52,882	1.37%	\$21,303,500
17	Minnesota Chippewa	Midwest	979	60,213	71,139	1.35%	\$20,992,500
18	Quinault	Northwest	1,421	103,823	35,838	1.24%	\$19,282,000
19	Spirit Lake	Great Plains	932	56,261	60,075	1.19%	\$18,504,500
20	Chickasaw Nation	Eastern Oklahoma	1,882	111,219	14,297	1.19%	\$18,504,500
21	Winnebago	Great Plains	642	35,888	74,105	1.19%	\$18,504,500
22	Cheyenne Arapaho	Southern Plains	1,129	96,787	39,264	1.16%	\$18,038,000
23	Salt River	Western	1,403	21,673	48,562	1.12%	\$17,416,000
24	Crow Creek	Great Plains	902	98,139	43,217	1.12%	\$17,416,000
25	Ute	Western	1,058	76,738	43,547	1.12%	\$17,416,000
26	Yankton	Great Plains	778	45,248	38,730	0.86%	\$13,373,000
27	Northern Chevenne	Rocky Mountain	889	104,594	15,284	0.82%	\$12,751,000
28	Lower Brule	Great Plains	594	76,257	30,242	0.80%	\$12,440,000
29	Umatilla	Northwest	1,014	66,832	18,701	0.79%	\$12,284,500
30	Turtle Mountain	Great Plains	582	32,924	25,806	0.61%	\$9,485,500
31	Seminole	Eastern Oklahoma	952	37,627	8,022	0.55%	\$8,552,500
32	Bad River	Midwest	617	29,440	20,382	0.55%	\$8,552,500
33	Nez Perce	Northwest	622	44,498	12,083	0.50%	\$7,775,000
34	Ponca	Southern Plains	403	20.882	25,149	0.50%	\$7,775,000
35	Washoe	Western	409	59,310	14,073	0.49%	\$7,619,500
36	Muscogee (Creek)	Eastern Oklahoma	780	45,130	5,528	0.49%	\$7,619,500
37	Osage	Eastern Oklahoma	609	73,434	2,988	0.48%	\$7,464,000
38	Salish & Kootenai	Northwest	693	38,409	9,250	0.48%	\$7,464,000
39	Omaha	Great Plains	421	22,022	21,374	0.46%	\$7,153,000
40	Fort Yuma	Western	708	6,879	13,060	0.42%	\$6,531,000
		AA ESCETTI					
	Total Top 40		79,712	9,823,427	2,639,428	89.51%	1,391,569,500
	Remaining Reservations		12,862	800,577	294,603	10.49%	\$163,430,500
	Overall Total		92,574	10,624,004	2,934,031	100.00%	\$1,555,000,000